

Data Sheet July 1999 FN4604.1

# Radiation Hardened CMOS Dual SPDT Analog Switch

Intersil's Satellite Applications Flow<sup>TM</sup> (SAF) devices are fully tested and guaranteed to 100kRAD total dose. This QML Class T device is processed to a standard flow intended to meet the cost and shorter lead-time needs of large volume satellite manufacturers, while maintaining a high level of reliability.

The HS-390RH-T analog switch is a monolithic device fabricated using Radiation Hardened CMOS technology and the Intersil dielectric isolation process for latch-up free operation. Improved total dose hardness is obtained by layout (thin oxide tabs extending to a channel stop) and processing (hardened gate oxide). These switches offer low-resistance switching performance for analog voltages up to the supply rails. "ON" resistance is low and stays reasonably constant over the full range of operating voltage and current. "ON" resistance also stays reasonably constant when exposed to radiation, being typically  $30\Omega$  pre-rad and  $35\Omega$  post 100kRAD(Si). Break-before-make switching is controlled by 5V digital inputs.

## **Specifications**

Specifications for Rad Hard QML devices are controlled by the Defense Supply Center in Columbus (DSCC). The SMD numbers listed below must be used when ordering.

**Detailed Electrical Specifications for the HS-390RH-T are contained in SMD 5962-95813.** A "hot-link" is provided from our website for downloading.

www.intersil.com/spacedefense/newsafclasst.asp

Intersil's Quality Management Plan (QM Plan), listing all Class T screening operations, is also available on our website.

www.intersil.com/quality/manuals.asp

# **Ordering Information**

ORDERING NUMBER	PART NUMBER	TEMP. RANGE (°C)
5962R9581303TEC	HS1-390RH-T	-55 to 125
5962R9581303TYC	HS9-390RH-T	-55 to 125

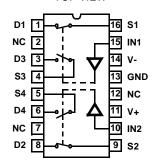
NOTE: Minimum order quantity for -T is 150 units through distribution, or 450 units direct.

#### **Features**

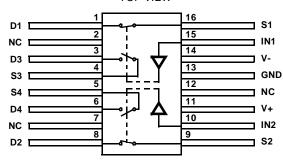
- · QML Class T, Per MIL-PRF-38535
- · Radiation Performance
  - Gamma Dose (γ) 1 x 10<sup>5</sup> RAD(Si)
  - No Latch-Up, Dielectrically Isolated Device Islands
- Pin for Pin Compatible with Intersil HI-390 Series Analog Switches
- Analog Signal Range 15V
- Low Leakage . . . . . . . . . . . . . . . 100nA (Max, Post Rad)
- Low r<sub>ON</sub> . . . . . . . . . . . . . . . . 60Ω (Max, Post Rad)
- Low Operating Power..... 100μA (Max, Post Rad)

## **Pinouts**

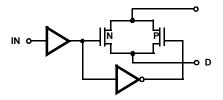
## HS1-390RH (SBDIP), CDIP2-T16 TOP VIEW



#### HS9-390RH (FLATPACK), CDFP4-F16 TOP VIEW



# Functional Diagram



**TRUTH TABLE** 

LOGIC	SW1 SW2	SW3 SW4
0	OFF	ON
1	ON	OFF

## Die Characteristics

## **DIE DIMENSIONS:**

 $(2130\mu m \ x \ 1930\mu m \ x \ 279\mu m \ \pm 25.4\mu m)$ 84 x 76 x 11mils ±1mil

#### **METALLIZATION:**

Type: Al

Thickness: 12.5kÅ ±2kÅ

## SUBSTRATE POTENTIAL:

Unbiased (DI)

#### **BACKSIDE FINISH:**

Gold

# Metallization Mask Layout

#### PASSIVATION:

Type: Silox (S<sub>i</sub>O<sub>2</sub>)

Thickness: 8.0kÅ ±1.0kÅ

## WORST CASE CURRENT DENSITY:

< 2.0e5 A/cm<sup>2</sup>

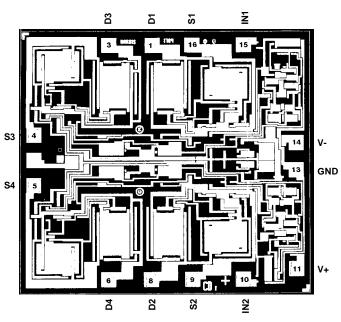
## TRANSISTOR COUNT:

76

## PROCESS:

Metal Gate CMOS, Dielectric Isolation

## HS-390RH-T



All Intersil U.S. products are manufactured, assembled and tested utilizing ISO9000 quality systems. Intersil Corporation's quality certifications can be viewed at www.intersil.com/design/quality

Intersil products are sold by description only. Intersil Corporation reserves the right to make changes in circuit design, software and/or specifications at any time without notice. Accordingly, the reader is cautioned to verify that data sheets are current before placing orders. Information furnished by Intersil is believed to be accurate and reliable. However, no responsibility is assumed by Intersil or its subsidiaries for its use; nor for any infringements of patents or other rights of third parties which may result from its use. No license is granted by implication or otherwise under any patent or patent rights of Intersil or its subsidiaries.

For information regarding Intersil Corporation and its products, see www.intersil.com

# Sales Office Headquarters

## **NORTH AMERICA**

Intersil Corporation 7585 Irvine Center Drive Suite 100 Irvine, CA 92618

TEL: (949) 341-7000 FAX: (949) 341-7123 Intersil Corporation 2401 Palm Bay Rd. Palm Bay, FL 32905 TEL: (321) 724-7000 FAX: (321) 724-7946

## **EUROPE**

Intersil Europe Sarl Ave. William Graisse, 3 1006 Lausanne Switzerland

TEL: +41 21 6140560 FAX: +41 21 6140579

## ASIA

Intersil Corporation Unit 1804 18/F Guangdong Water Building 83 Austin Road

TST, Kowloon Hong Kong TEL: +852 2723 6339 FAX: +852 2730 1433