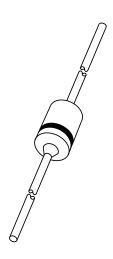
DISCRETE SEMICONDUCTORS

DATA SHEET



1N4001ID to 1N4007ID Rectifiers

Product specification Supersedes data of April 1992 File under Discrete Semiconductors, SC01 1996 Jun 10





Rectifiers

1N4001ID to 1N4007ID

FEATURES

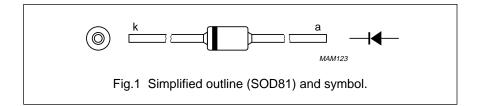
- Glass passivated
- High maximum operating temperature
- Low leakage current
- Excellent stability
- Available in ammo-pack.

DESCRIPTION

Cavity free cylindrical glass package through Implotec^{™(1)} technology.

(1) Implotec is a trademark of Philips.

This package is hermetically sealed and fatigue free as coefficients of expansion of all used parts are matched.



LIMITING VALUES

In accordance with the Absolute Maximum Rating System (IEC 134).

SYMBOL	PARAMETER	CONDITIONS	MIN.	MAX.	UNIT
V _{RRM}	repetitive peak reverse voltage				
	1N4001ID		_	50	V
	1N4002ID		_	100	V
	1N4003ID		_	200	V
	1N4004ID		_	400	V
	1N4005ID		_	600	V
	1N4006ID		_	800	V
	1N4007ID		_	1000	V
V _R	continuous reverse voltage				
	1N4001ID		_	50	V
	1N4002ID		_	100	V
	1N4003ID		_	200	V
	1N4004ID		_	400	V
	1N4005ID		_	600	V
	1N4006ID		_	800	V
	1N4007ID		_	1000	V
I _{F(AV)}	average forward current	averaged over any 20 ms	_	1.00	Α
		period; T _{amb} = 75 °C; see Fig.2			
		averaged over any 20 ms	_	0.75	A
		period; T _{amb} = 100 °C; see Fig.2			
I _{FRM}	repetitive peak forward current		_	10	Α
I _{FSM}	non-repetitive peak forward current	half sinewave; 60 Hz	_	20	Α
T _{stg}	storage temperature		-65	+175	°C
Tj	junction temperature		-65	+175	°C

1996 Jun 10 2

Philips Semiconductors Product specification

Rectifiers

1N4001ID to 1N4007ID

ELECTRICAL CHARACTERISTICS

 $T_i = 25$ °C; unless otherwise specified.

SYMBOL	PARAMETER	CONDITIONS	MAX.	UNIT
V _F	forward voltage	I _F = 1 A; see see Fig.3	1.1	V
$V_{F(AV)}$	full-cycle average forward voltage	I _{F(AV)} = 1 A	0.8	V
I_R	reverse current	$V_R = V_{Rmax}$	10	μΑ
		V _R = V _{Rmax} ; T _{amb} = 100 °C	50	μΑ
I _{R(AV)}	full-cycle average reverse current	$V_R = V_{RRMmax}$; $T_{amb} = 75 ^{\circ}C$	30	μΑ

THERMAL CHARACTERISTICS

SYMBOL	PARAMETER	CONDITIONS	VALUE	UNIT
R _{th j-tp}	thermal resistance from junction to tie-point	lead length = 10 mm	60	K/W
R _{th j-a}	thermal resistance from junction to ambient	note 1	120	K/W

Note

1. Device mounted on epoxy-glass printed-circuit board, 1.5 mm thick; thickness of copper \geq 40 μ m, see Fig.4. For more information please refer to the "General Part of Handbook SC01".

1996 Jun 10 3

Philips Semiconductors Product specification

Rectifiers

1N4001ID to 1N4007ID

GRAPHICAL DATA

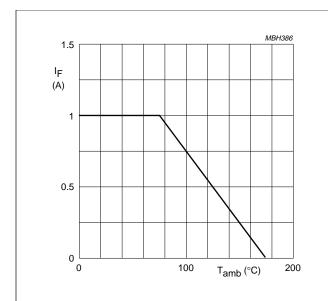
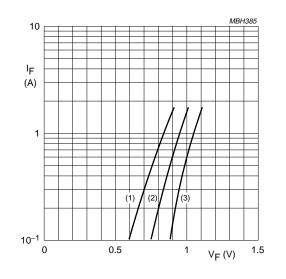
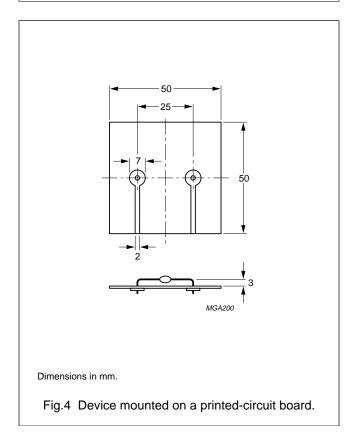


Fig.2 Maximum forward current as a function of ambient temperature.



- (1) $T_{amb} = 100 \, ^{\circ}C$.
- (2) $T_{amb} = 20 \, ^{\circ}C$.
- (3) $T_{amb} = -50 \, ^{\circ}C$.

Fig.3 Forward current as a function of forward voltage; typical values.



1996 Jun 10

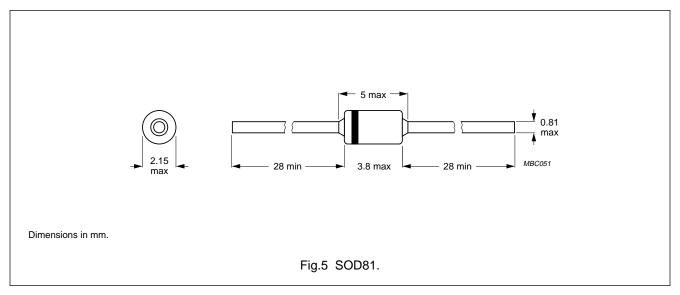
4

Philips Semiconductors Product specification

Rectifiers

1N4001ID to 1N4007ID

PACKAGE OUTLINE



DEFINITIONS

Data sheet status		
Objective specification	This data sheet contains target or goal specifications for product development.	
Preliminary specification	This data sheet contains preliminary data; supplementary data may be published later.	
Product specification	This data sheet contains final product specifications.	
	·	

Limiting values

Limiting values given are in accordance with the Absolute Maximum Rating System (IEC 134). Stress above one or more of the limiting values may cause permanent damage to the device. These are stress ratings only and operation of the device at these or at any other conditions above those given in the Characteristics sections of the specification is not implied. Exposure to limiting values for extended periods may affect device reliability.

Application information

Where application information is given, it is advisory and does not form part of the specification.

LIFE SUPPORT APPLICATIONS

These products are not designed for use in life support appliances, devices, or systems where malfunction of these products can reasonably be expected to result in personal injury. Philips customers using or selling these products for use in such applications do so at their own risk and agree to fully indemnify Philips for any damages resulting from such improper use or sale.

1996 Jun 10 5