

SB10-015C

15V, 1A Rectifier

Applications

• High frequency rectification (switching regulators, converters, choppers).

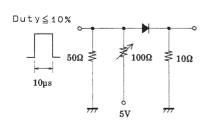
Features

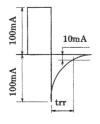
- Low forward voltage (VF max=0.55V).
- Fast reverse recovery time (trr max=10ns).
- Low switching noise
- Low leakage current and high reliability due to highly reliable planar structure.
- Small-sized package permitting SB10-015C-applied sets to be compact and slim.

Absolute Maximum Ratings at Ta=25°C					unit	
Repetitive Peak Reverse Voltage	V_{RRM}			15	V	
Nonrepetitive Peak	V_{RSM}			17	V	
Reverse Surge Voltage						
Average Output Current	Io			1	A	
Surge Forward Current	IFSM	50Hz sine wave, 1 cycle		5	A	
Junction Temperature	Tj		-55 to $+125$		$^{\circ}\mathrm{C}$	
Storage Temperature	Tstg		-55 to +125		°C	
Electrical Characteristics at Ta=25°C			min	typ	max	unit
Reverse Voltage V	'R	I _R =300μA	15			V
Forward Voltage V	F(1)	$I_{F}=1A$			0.55	V
	F(2)	$I_F=100mA$			0.40	V
	R	$V_R=7.5V$			50	μΑ
Interterminal Capacitance C		$V_R=10V$, $f=1MHz$		30		pF
Reverse Recovery Time tr	r	$I_F=I_R=100\text{mA}$			10	ns
		See specified Test Circuit.				
Thermal Resistance R	th(j-a)			420		°C/W

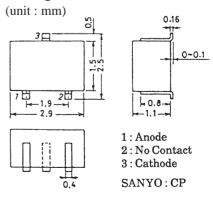
Marking: S

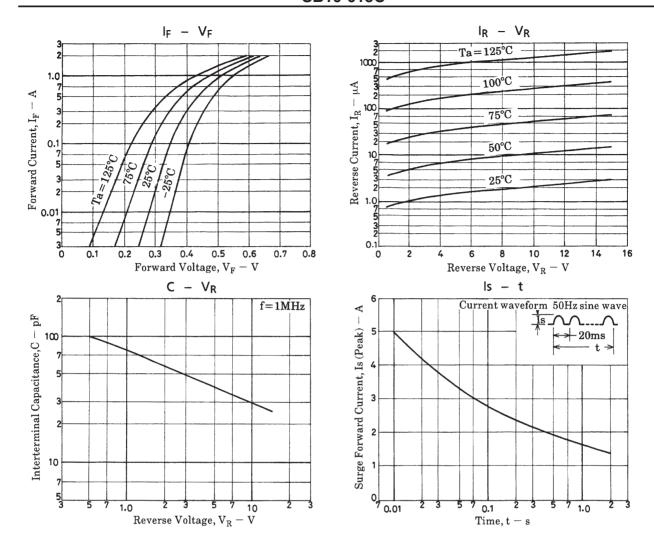
trr Test Circuit





Package Dimensions 1148A





- No products described or contained herein are intended for use in surgical implants, life-support systems, aerospace equipment, nuclear power control systems, vehicles, disaster/crime-prevention equipment and the like, the failure of which may directly or indirectly cause injury, death or property lose.
- Anyone purchasing any products described or contained herein for an above-mentioned use shall:
 - ① Accept full responsibility and indemnify and defend SANYO ELECTRIC CO., LTD., its affiliates, subsidiaries and distributors and all their officers and employees, jointly and severally, against any and all claims and litigation and all damages, cost and expenses associated with such use:
 - ② Not impose any responsibilty for any fault or negligence which may be cited in any such claim or litigation on SANYO ELECTRIC CO., LTD., its affiliates, subsidiaries and distributors or any of their officers and employees jointly or severally.
- Information (including circuit diagrams and circuit parameters) herein is for example only; it is not guaranteed for volume production. SANYO believes information herein is accurate and reliable, but no guarantees are made or implied regarding its use or any infringements of intellectual property rights or other rights of third parties.

This catalog provides information as of August, 1997. Specifications and information herein are subject to change without notice.